TransArctic Canada Inc.

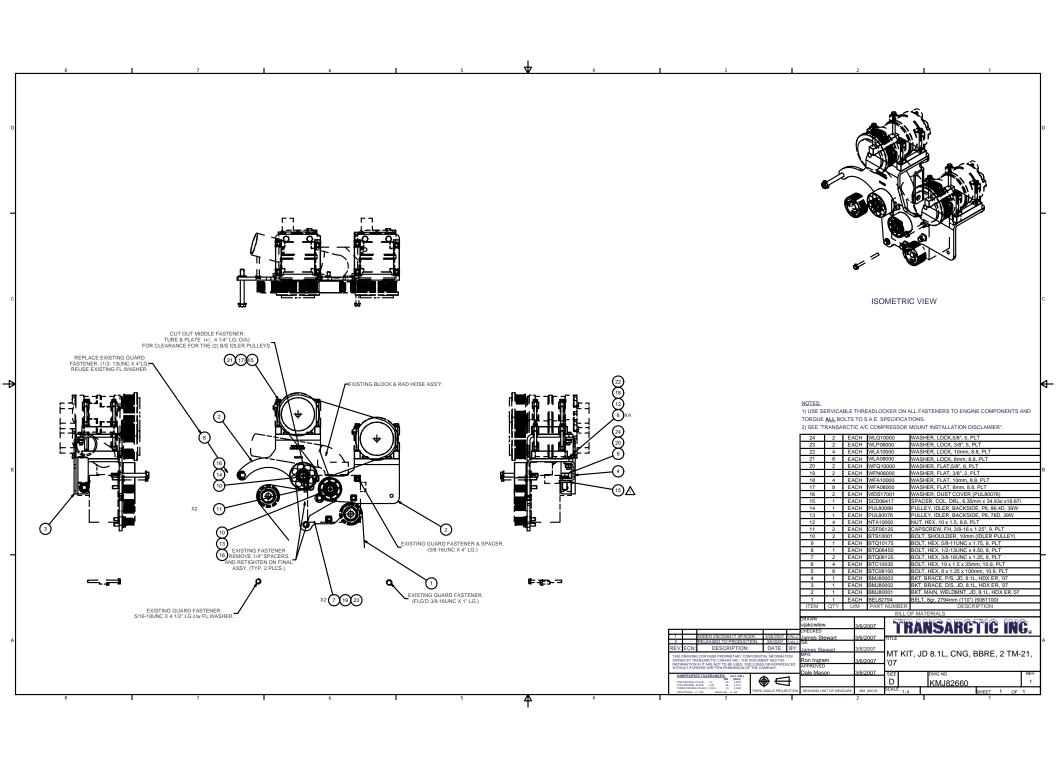
Page 1 of 1

Product Number Line Component Prod	Description  Description	Bin	Date Unit	Weight Uof M Qty	Yield
KMJ82660	Mt Kit, JD 8.1L CNG, BBRE, 2 TM-21,'07		1/25/2007	31.78	0
10 BEL82794	Belt, 8gr, 2794mm (110") (5081100)		each	1	
20 BMJ80001	Bkt, Main, Weldmt, JD 8.1 L, HDX ER, '07		each	1	
30 BMJ80002	Bkt, Brace, D/S, JD 8.1 L, HDX ER, '07		each	1	
40 BMJ80003	Bkt, Brace, P/S, JD 8.1 L, HDX ER, '07		each	1	
50 PUL80076	Pulley, Idler, Backside, P8, 76d (89062)		each	1	
60 PUL80089	Pulley, Idler, Backside, P8, 86.4d (89106)		each	1	
65 SCD06417	Spacer, Col, Drl, 6.35mm x 25.40 x16.67i		each	1	
90 KBJ82660	Bag Kit, Fasteners, KMJ82660		each	1	


TransArctic Canada Inc.

Page 1 of 1


Product Number Line Component Product	Description  Description	Bin	Date Unit	Weight Uof M Qty	Yield
KBJ82660	Bag Kit, Fasteners, KMJ82660		1/25/2007	2.07	0
10 BTC10035	Bolt, Hex, 10 x 1.5 x 35mm, 10.9, Plt		each	4	
20 BTC08100	Bolt, Hex, 8 x 1.25 x 100mm, 10.9, Plt		each	8	
30 BTQ10175	Bolt, Hex, 5/8-11unc, 1.75", 8. PLT		each	1	
35 BTQ08450	Bolt, Hex, 1/2-13unc, 4.5", 8, Plt		each	1	
40 BTQ06125	Bolt, Hex, 3/8-16unc, 1.25", 8, Plt		each	2	
50 BTS10001	Bolt, Shoulder, 10mm (89064)		each	2	
60 CSF06125	Capscrew, FH, 3/8-16 x 1.25", 9, Plt		each	2	
70 NTA10000	Nut, Hex, 10 x 1.5, 8.8, Plt		each	4	
80 WDS17001	Washer, Dust Cover (89060)		each	2	
90 WFA10000	Washer, Flat, 10mm, 8.8, Plt		each	4	
100 WFA08000	Washer, Flat, 8mm, 8.8, Plt		each	8	
110 WFQ10000	Washer, Flat, 5/8", 8, Plt		each	2	
120 WFN06000	Washer, Flat, 3/8", 2, Plt		each	2	
130 WLQ10000	Washer, Lock, 5/8", 8, Plt		each	2	
140 WLP06000	Washer, Lock, 3/8", 5, Plt		each	2	
150 WLA10000	Washer, Lock, 10mm, 8.8, Plt		each	4	
160 WLA08000	Washer, Lock, 8mm, 8.8, Plt		each	8	



KMJ82660 - Mt Kit, JD 8.1L CNG, BBRE, 2 TM-21,'07



Cut Belt Guard along white line, grind and paint.



Ensure that Rad Hose Ass'y is routed towards the Driver's side compressor and to the rear, away from the belt path, as well as clears the underside of D/S compressor plate.

## TransArctic A/C Compressor Mount Installation Disclaimer

All compressor mounts should be installed by qualified and trained personnel using proper tools and equipment in safe working conditions following industry standard guidelines for motor vehicle service and repair.

The installer of any compressor mount purchased from TransArctic must undertake all responsibility of issues arising from that compressor bracket being installed on any vehicle. As well as insure that a **proper and sufficient ground** is established between the compressors' clutches and the vehicle's engine. Mount functionality, operation and durability can all be compromised by an incompetent installation.

Due to the many different situations, parameters and application criteria, which are beyond the compressor mount manufacturer's control, TransArctic does not warrant design, durability, or operational functionality of any compressor mount improperly installed by another party.

With no implied guarantees it is the mount installer's strict responsibility to determine safety and functionality, of the compressor mount, at the time of installation.

Please contact TransArctic with any issue arising from installation so we may better improve the product. If you have any reservations about the compressor mount integrity contact TransArctic immediately at 1-877-COLD-AIR.